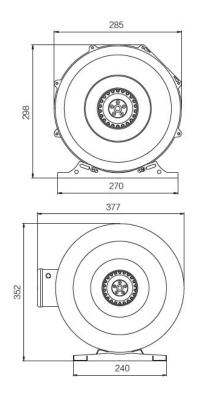
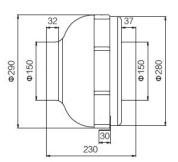


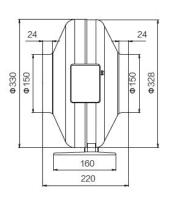
	MODEL NO.	RATED VOLTAGE(V)	RATED CURRENT(A)	INPUT POWER(W)	SPEED (RPM)	MAX. AIR PRESSURE		MAX. AIR FLOW		NOISE
						inchH2O	mmH2O	CFM	m3/min	dB(A) @1M
D	TFR150V2-EM	220	0.64	120	2500	1.61	40.79	217.89	6.17	52

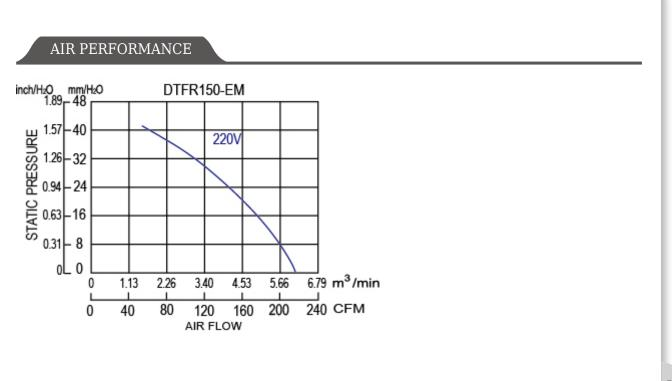
Unit : mm

## DIMENSION









SYM BANG